



Greetings from Bal Bharati Public School, Manesar! Vacations are the time when a child gets connected with his/her parents in their best possible ways. The bells of the summer break are ringing and here is the opportunity to guide your ward to rediscover himself/herself to participate in many educational activities at home and explore his/her quest to learn, apart from reconnoitering the world outside.

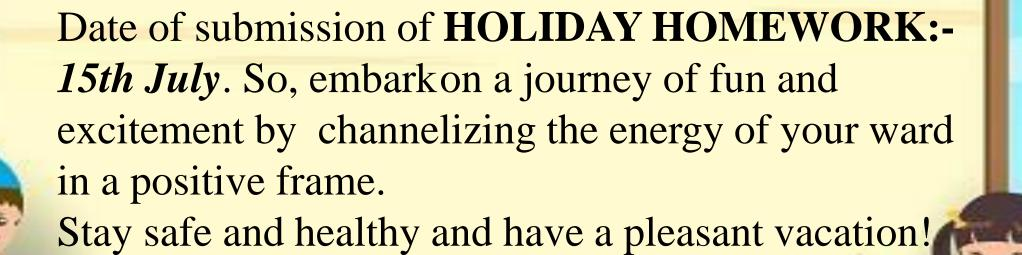
A few guidelines are listed below to gift your ward a vacation more entertaining and conversant than before.

- Fix up a time table for your ward to organize his/her daily routine like watching television, playing with friends, studying etc.
- ❖ Do any creative act, which you are good at with your ward and share a video clip of 2-3 minutes in the Google Classroom.
- Control Screen time and encourage them to take up creative pursuits.
- Try to share one meal together during the day to enjoy a good family time.

- ❖ Help them to understand the significance of helping the needy and underprivileged people as well as the need to reduce wastage.
- \* Kindly encourage your child to read some motivational and resourceful books, newspapers and focus on his/her health with some regular exercises and meditation.
- Motivate your ward to have some practice of writing on a regular basis to boost up his/her writing skill as well as enhancement of innovative ideas.

❖ You are requested to provide encouragement and guidance to your ward to complete his/her assigned holiday homework independently, in an organised way, like mentioning of date for each written work, neat presentation of work and submit the work on time after the reopening of the school.

\* Make your ward responsible by assigning some of the household responsibilities to him/her like watering the plants, arranging the dining table, organizing his/her room and cupboards, refilling the empty water bottles and put them in the refrigerator.



# Art Integrated Project

# MANIPUR

The Jewel of India




#### ENGLISH LANGUAGE PROGRAMME

The school has taken the initiative of an ELP programme (English Language Programme) under which the students are regularly taught through 'Module Teaching' and 'Reading Activities'.

This year to enhance their reading skills, students have been given a novel to read during their summer break. The students have to read the novel thoroughly. An assessment will be done on the basis of their reading when the school reopens.

#### PROJECT 1 GUIDELINES

- > Students have to submit their homework/art integrated project in the form of 'DIGITAL SCRAPBOOK'
- > SCRAPBOOK shall have the information of the Art integrated activities of all the subjects as asked by the Subject teachers.
- ➤ You can use CANVA/MICROSOFT PUBLISHER or any other software to design/create your digital SCRAPBOOK.
- > The final work should be submitted in a PDF format.
- Work to be done neatly and creatively.

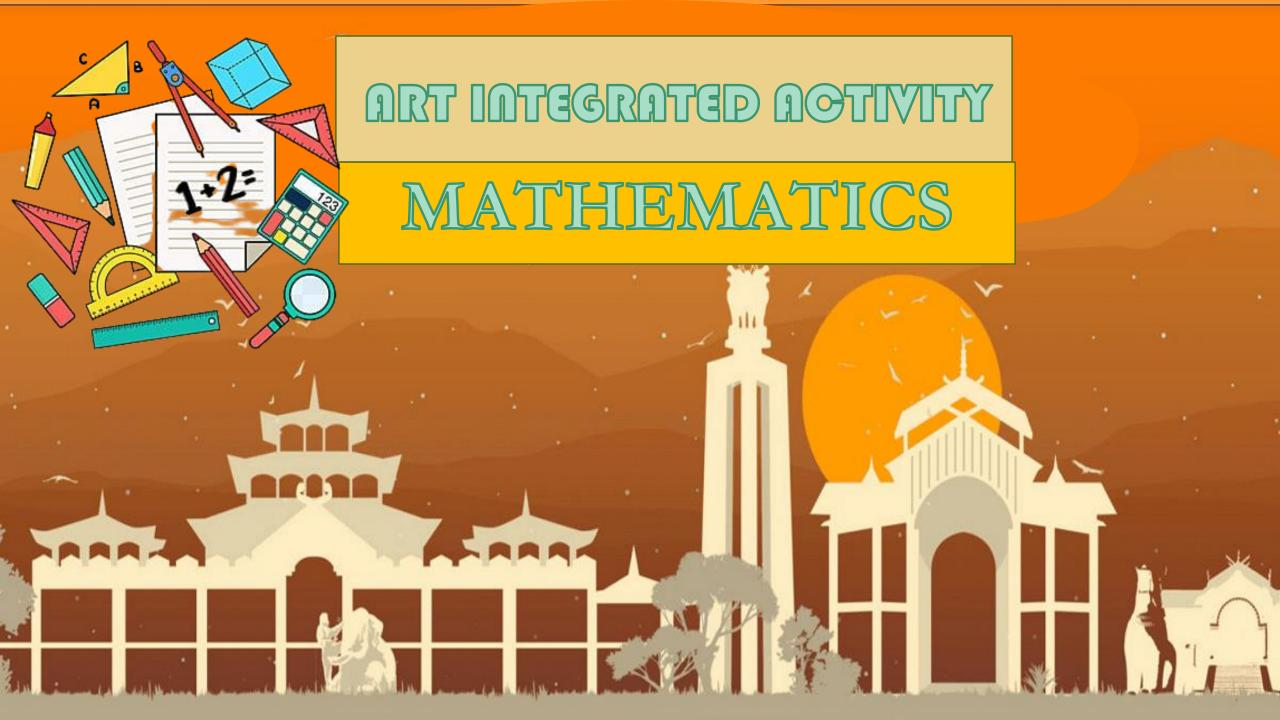




# SOCIAL SCIENCE

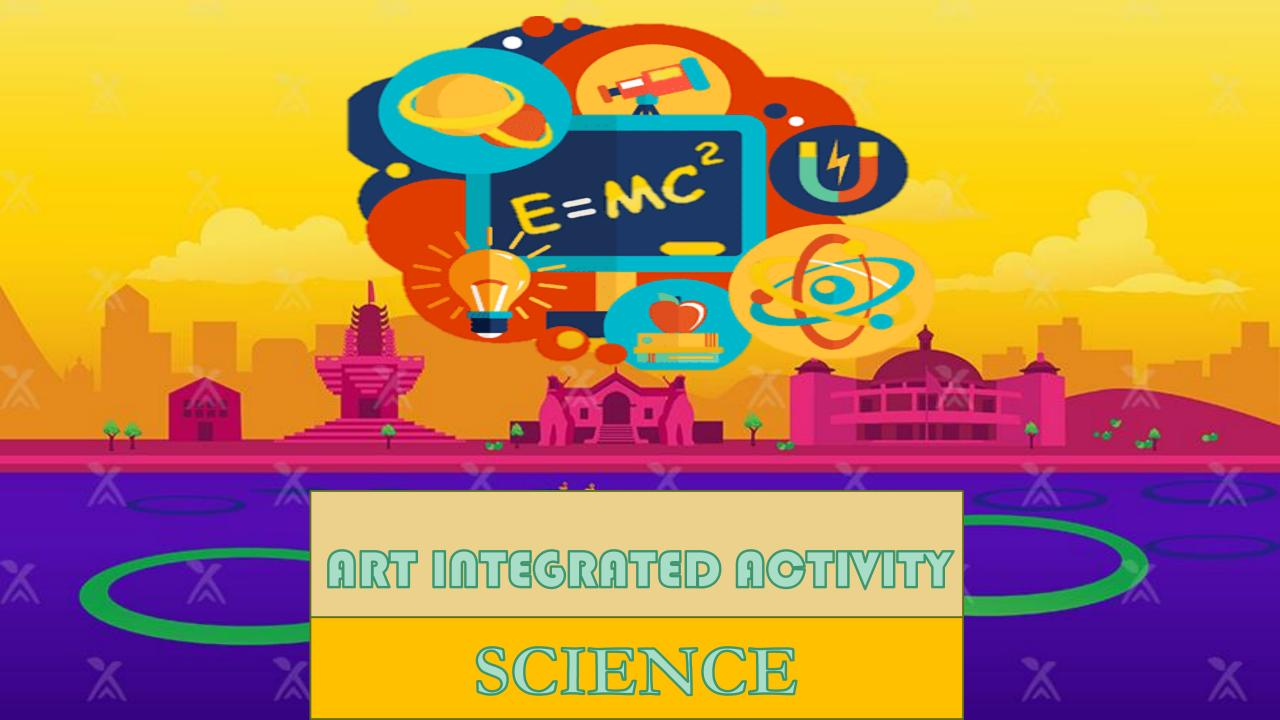
Paste the relevant pictures with description on the:-

Geographical location, flora & fauna, art-performing & visual, architecture, cuisines, festivals, tourist destinations, accessibility (by road, by train, by air) and sports of Manipur in the scrapbook.



# MATHEMATICS

- 1.Do the research on the Literacy rate of various districts of Manipur. Present this data in the form of a table. Find the district with the highest literacy rate and lowest literacy rate of Manipur.
- 2. Compare the male and female Literacy rate of the state in the last 5 years using a bar graph.



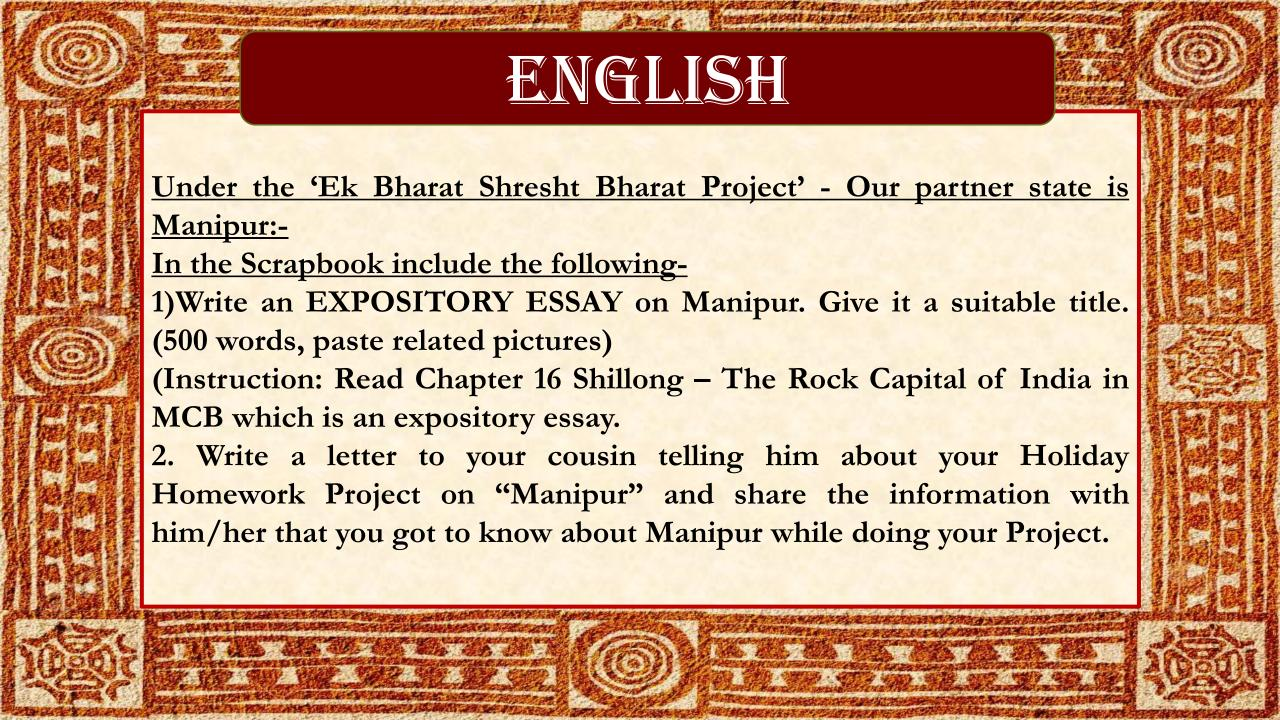
# SCIENCE

Research about important Medicinal plants species and include the following points in the form of flowchart / chart:

- > Family
- > local name
- > Botanical name
- > Parts used (leaf, root, stem)
- Occurrence
- Their traditional uses by the Manipuri tribal communities in different diseases

https://youtu.be/CHV4GqKwbDk









ART INTEGRATED ACTIVITY

HINDI

# HINDI

- 1) मणिपुर राज्य की पारंपरिक वेशभूषा पर एक पोस्टर तैयार कीजिए।
- 2) मणिपुर राज्य की संस्कृति पर एक लेख लिखिए।
- 3) मणिपुर के खानपान को देखते हुए किसी एक विशेष व्यंजन को बनाने की

विधि लिखिए।



https://youtu.be/StSG2KV8Wnk



#### PROJECT 2 LOTUS SILK- A SACRED LUXURY

The students have to design a Digital Presentation including the following points: Students need to research the making, functioning and production of LOTUS SILK and prepare an informative Digital Presentation with voiceover. The presentation must include the following points:

- ➤ What is lotus silk?
- > Producer
- ➤ How is it extracted?
- > What makes lotus silk such a luxury?
- > Preparation of Lotus yarn?
- > Weaving of lotus fabric.
- > Properties of lotus fibre
- > Lotus fibre global
- Conclusion

